

The International Electronic Journal of Rural and Remote Health Research, Education, Practice and Polic

ORIGINAL RESEARCH

The impact of point of care testing on diabetes services along Victoria's Mallee Track: Results of a community-based diabetes risk assessment and management program

MDS Shephard¹, BC Mazzachi¹, AK Shephard¹, KJ McLaughlin², B Denner³, G Barnes³

¹Flinders University Rural Clinical School, Adelaide, South Australia, Australia ²Flinders Centre for Epidemiology and Biostatistics, Adelaide, South Australia, Australia ³Mallee Track Health and Community Services, Ouyen, Victoria, Australia

Submitted: 29 November 2005; Revised: 4 April 2005; Published: 15 July 2005

Shephard MDS, Mazzachi BC, Shephard AK, McLaughlin KJ, Denner B, Barnes G The impact of point of care testing on diabetes services along Victoria's Mallee Track: Results of a communitybased diabetes risk assessment and management program *Rural and Remote Health* 5: 371. (Online), 2005

Available from: http://rrh.deakin.edu.au

ABSTRACT

Introduction: In the State of Victoria in Australia, diabetes is considered one of the top 10 health problems for people living in the rural Mallee Track region (which is centred on the town of Ouyen and extends west to the border with South Australia). A project entitled 'Diabetes Management Along the Mallee Track' was conducted through a Rural Chronic Disease Initiative (RCDI) program grant from the Australian Government's Department of Health and Ageing, Canberra, with the aim of improving the delivery of diabetes services in this region. The project's aims were achieved through the implementation of a community risk assessment program and the establishment of an integrated, multidisciplinary 'one-stop' service for the management of people with diabetes. The use of on-site point-of-care (POC) pathology testing equipment was the key component of both arms of the project.

Methods: Community risk assessment sessions were held in seven towns across the Mallee Track region using a local settings approach. Risk assessment included POC pathology testing for glucose and lipids, as well as blood pressure, age, personal and family history of diabetes, smoking status, and self-assessed weight and level of exercise. The multidisciplinary 'one-stop' service for the management of people with diabetes involved having a single appointment with their local GP, during which time they met the local diabetes educator and podiatrist as well as the GP, and on-site POC testing (POCT) performed for haemoglobin A1c (HbA1c),



The International Electronic Journal of Rural and Remote Health Research, Education Practice and Policy

urine albumin : creatinine ratio (ACR), lipids and glucose. A written survey was conducted among patients with diabetes, local GPs and local health professionals to assess the level of satisfaction with the project and the use of POCT, and to assist policy development for the future planning and development of diabetes services along the Mallee Track region.

Results: Risk assessment: 320 adults were assessed for their risk of diabetes during community sessions (representing approximately 20% of the adult population of the region). Two-thirds of people tested had equivocal random blood glucose levels (5.1-11.0 mmol/L), while hypertension and high cholesterol were found in more than one-third. Management of established diabetes: 49 people with known, established diabetes were initially entered into a Central Diabetes Register (with 5 more joining the register since). These diabetes patients (n = 54) have now been monitored by POCT for a mean of 10 months (range 3-18 months). Since the introduction of the 'one-stop shop', the percentage of persons achieving optimal glycaemic control (HbA1c <7%) has increased by 30% (from 33% to 63%), the percentage achieving controlled glycaemia (HbA1c < 8%) has increased by 32% (59% to 91%), while the number exhibiting poor control has reduced by 7% (13% to 6%). The mean HbA1c has fallen from 7.6% at the commencement of the program to 7.1% (p = 0.03, paired *t*-test). Falls in cholesterol and blood pressure were also observed. Satisfaction with new management services for diabetes: 36 patients with diabetes (73% of all known diabetes patients in the region at the time) completed satisfaction questionnaires. There was overwhelming support within this group for the use of POCT as part of their management, because it was convenient, encouraged self-management and enhanced doctor-patient relationships. The proportion of patients with diabetes who were satisfied/very satisfied with the available diabetes services was significantly greater following the introduction of the project (before: n = 18 (64%), after: n = 29 (91%), $\chi^2 = 6.10$, p = 0.01). Doctors agreed that the immediate availability of POCT results at the time of consultation was convenient for them, contributed positively to patient compliance and improved their relationship with the patient. Health professionals felt confident in using the POC analysers and believed the program had raised community awareness about diabetes and enhanced community ownership.

Conclusion: Point-of-care pathology testing has enabled the introduction of a community-friendly risk assessment program for diabetes and provided a convenient and rapid service for monitoring the control of diabetes in people with established disease in the Victorian Mallee Track region. The number of diabetes patients accessing diabetes services has more than doubled since the introduction of the program. All community and health professional groups surveyed agreed that the POC model delivered as part of this project should be available to all people throughout the Mallee Track region. The model, although conducted in a small rural community, has the potential to form a suitable template for the broader introduction of POCT services for diabetes in rural and remote communities across Australia. As an independent measure of the success of the program, the Australian Government's Department of Health and Ageing selected the Diabetes Management Along the Mallee Track project as one of three demonstration projects from the RCDI grants for showcasing to all rural health services in Australia through the production of an education resource called 'Building Healthy Communities'.

Key words: Australia, diabetes, Mallee Track, Point-of-Care Testing

Introduction

In 1996, the Federal, State and Territory Governments of Australia identified diabetes mellitus as one of six National Health Priority Areas. The Australian Diabetes, Obesity and Lifestyle Study, which arose from the National Diabetes Strategy and Implementation Plan¹, determined that approximately 940 000 Australians over the age of 25 years had diabetes². Furthermore, the prevalence of diabetes in Australian adults had trebled since 1981 and for every known case of diabetes there was one undiagnosed case².

[©] MDS Shephard, BC Mazzachi, AK Shephard, KJ McLaughlin, B Denner, G Barnes, 2005. A licence to publish this material has been given to ARHEN http://rrh.deakin.edu.au/ 2



The International Electronic Journal of Rural and Remote Health Research, Education Practice and Policy

Recently, in the Australian state of Victoria, diabetes was recognised as one of the top 10 health problems for people of all ages in the rural 'Mallee Track' region (centred on the country town of Ouyen, approximately 400 km north-west of Melbourne, the capital of Victoria [Fig. 1])³. In an attempt to improve diabetes services in this region, the Mallee Track Health & Community Service (MTH&CS), based in Ouyen, undertook a project entitled 'Diabetes Management Along the Mallee Track'. This project was funded by a Rural Chronic Disease Initiative (RCDI) program grant from the Australian Government's Department Health and Ageing, Canberra, and was based in part on the MAN Model of Health Promotion, piloted and developed by Centre for Advancement of Men's Health across rural Victoria⁴.

The primary aims of the Diabetes Management Along the Mallee Track project were:

- To identify people at risk for diabetes and raise the level of awareness about diabetes in the general community, through the delivery of communitybased risk assessment programs across the region.
- 2. To provide improved services for people with established diabetes across the region, through the establishment of an integrated, multidisciplinary, 'one-stop' service for the management of diabetes.

The novel use of point-of-care (POC) pathology testing was a key component of both the risk assessment and management arms of the project. POC testing (POCT) is a major growth area within community and hospital medicine in Australia, and is soon to be trialled within the general practice sector in Australia⁵. POCT provides the opportunity for pathology tests to be performed on-site in the community by a trained health professional, with results available within 10-15 min.

This article describes the use of POCT for the risk assessment and management arms of the Mallee Track program (focussing particularly on the latter), and reports the level of satisfaction among community members with diabetes, their doctors and allied health professionals with the new POCT services provided as part of this project. An initial assessment on clinical outcome measures for patients with diabetes, oneyear post-introduction of the program, is made.

Methods

Description of the Mallee Track Region

The Mallee Track region of north-west Victoria is a classified as a remote area, according to the Australian Government's rural and remote areas (RRMA) classification system⁶. It is more than 350 km from the nearest capital cities (Adelaide and Melbourne) and 100 km from the nearest rural centre, Mildura. Agriculture (wheat and barley) and sheep farming are the region's main local industries. There are three main towns in the region, Ouyen, Underbool and Murrayville, Ouyen having the largest population of approximately 1150 people (690 adults). The region's total population is approximately 2800 (1680 adults).

Description of diabetes services prior to the introduction of the program

Prior to the introduction of the program, diabetes services for patients were disjointed and uncoordinated. Local services provided by two GPs were used sporadically by only 15-20 patients with diabetes. Patients had to travel considerable distances (100 km) to obtain selected specialist services (such as diabetes education) and had to wait several days for pathology results. On average each patient had one haemoglobin A1c (HbA1c) measurement performed annually to assess his or her diabetes control.

Partnerships

The Diabetes Management Along the Mallee Track project was established and directed by the Special Community Health Projects Team from MTH&CS, in partnership with local GPs and MTH&CS Allied Health and community health nurses. A diabetes educator visited the Mallee Track Medical Centre monthly through a partnership with the Mallee

The International Electronic Journal of Rural and Remote Health Research, Education Practice and Policy

Division of General Practice. A podiatrist was also engaged locally. The Community Point-of-Care Services unit from the Flinders University Rural Clinical School supported the project with POC technology, training and competency certification for local POCT operators, quality management procedures, data management and assistance in designing community surveys. A local Advisory Committee was formed to provide direction and guidance to the program; the committee included local community representation from the Ouyen Diabetes Support Group.

Community-based risk assessment programs

Members of the Mallee Track community were invited to participate in community risk assessment sessions held in seven towns across the region: Ouyen, Murrayville, Walpeup, Underbool, Patchewollock, Speed and Manangatang. Participation in risk assessments was voluntary and opportunistic. Risk assessments were conducted in a local community 'settings' approach; for example, using the local Community Fire Authority (CFA), local schools and colleges, and community field days as venues for risk assessment sessions, as well as targeting specific community groups such as the local walking group and the local men's tennis club. Diabetes risk factor assessment was based on current Australian best practice guidelines⁷⁻¹¹, and included random capillary blood glucose and total cholesterol (measured by fingerprick POCT), blood pressure, age, personal and family history of diabetes, smoking status, and self-assessed weight and level of exercise.

Management of people with established diabetes

Community members with established diabetes were invited to participate in a new multidisciplinary service, which involved a single appointment with their local GP. This appointment also included meeting the diabetes educator and podiatrist and on-site POC testing for HbA1c, urine albumin : creatinine ratio (ACR), blood lipids and glucose performed by the Special Community Health Projects team nurse. Having POCT results available within the single consultation enabled the GP to enact patient management and/or change treatment during the consultation, without the need for the patient to return for a follow-up visit. This integrated approach was designed to provide a more accessible and convenient service for people with diabetes, and to improve patient motivation to self-manage their diabetes. It also overcame the need for patients to travel long distances to access specialist services. A local register of all participants in this service was established, including POCT results conducted at the commencement of the program (0 months) and at every subsequent visit to their local GP. This enabled future tracking of diabetes control and an assessment of clinical outcomes post introduction of the new service.

POCT instruments

The Bayer DCA 2000 (Bayer Australia, Melbourne, Vic, Australia) and the Cholestech LDX Lipid Analyser (Point of Care Diagnostics, Sydney, NSW, Australia) were used for POCT. The Bayer DCA 2000 measured HbA1c on a fingerprick (1 μ L) of whole blood in 6 min. HbA1c is a wellestablished biochemical marker that provides a measure of a person's diabetes control over the preceding 3 months^{1,2,7}. The DCA 2000 is currently used for POC HbA1c monitoring for people with diabetes in 60 urban, rural and remote Australian Aboriginal medical services, through the 'QAAMS' program (Quality Assurance for Aboriginal Medical Services)¹²⁻¹⁴. The DCA 2000 has proven safe, analytically reliable and robust, and clinically and culturally effective in this setting¹²⁻¹⁵.

The DCA 2000 was also used to measure albumin:creatinine ratio (ACR) on 40 μ L of urine in 7 min. Urine ACR is a key biochemical marker for the early detection of microalbuminuria and for monitoring the progression of diabetic nephropathy¹⁶. The instrument is used in the national "QAAMS" program for point-of-care ACR testing, its analytical performance has been validated against equivalent laboratory-based methods, and it is a useful test for the detection and management of chronic disease in a rural community setting^{14,17-19}.



Rural and Remote Health

The International Electronic Journal of Rural and Remote Health Research, Education Practice and Policy

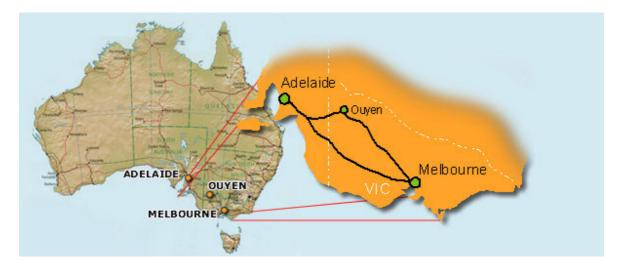


Figure 1: Location of Ouyen, the central town in the Mallee Track region of Victoria.

The Cholestech LDX machine measured total cholesterol, triglyceride, HDL-cholesterol, LDL-cholesterol (calculated) and glucose on a fingerprick (35 μ L) of whole blood in 5 min. The analytical performance of the Cholestech machine has been validated in the laboratory and in the rural community setting²⁰⁻²¹.

Quality management of the POCT equipment

The Flinders' Community Point-of-Care Services unit implemented an internal quality management program to monitor the analytical performance of the POC instruments in the field. Local operators of the POC equipment were required to test a commercially available quality control (QC) material for each POC test and on each POC instrument every time a new reagent kit was opened (containing 10 testing cartridges).

Questionnaires to assess project outcomes

With assistance from the Flinders University Centre for Epidemiology and Biostatistics, a questionnaire was developed to assess participants' views on the introduction of POC services and to assist policy development for the future planning and delivery of diabetes services along the Mallee Track region. The questionnaire design was based on the 5-point Likert scale²², with respondents recording their levels of agreement or disagreement with statements posed. Participants were given equal opportunity to agree or disagree with each statement. The questionnaire for people with established diabetes assessed their level of satisfaction with the POC testing services provided through the project, and was administered at the completion of the project (that is, after 12 months). The President of the Ouyen Diabetes Support Group assisted with the development of this questionnaire. The Manager of the MTH&CS Special Projects team explained the aims and objectives of the questionnaire to people with diabetes at a monthly meeting of the Ouyen Diabetes Support Group. Following this meeting each person filled out a questionnaire in his/her own time and at his/her convenience. Completed questionnaires were returned in a sealed envelope to the Manager of the MTH&CS Special Projects team within 2 weeks. Two further surveys were implemented. Three local GPs were surveyed to assess their satisfaction with the new POC testing services for diabetes management, and the three health professionals responsible

The International Electronic Journal of Rural and Remote Health Research, Education Practice and Policy

for conducting POC testing also completed a questionnaire to gain information about their acceptance of the POC technology used during the project.

Statistical methods

The demographics and POC results of the participants who underwent community-based risk assessment were examined. Continuous, normally distributed variables were expressed as means and standard deviations (SD), and variables with skewed distributions were reported as medians and inter-quartile ranges (IQR). Categorical variables were reported as frequency and percentage. Comparisons were made between the POC measurements by gender, using Mann-Whitney U-tests. The prevalence of risk factors in community participants was reported, and their relationship with age was examined using χ^2 test for trend. For participants with established diabetes, group mean (SD) POC measurements were calculated at the program commencement and at their most recent visit to their local GP.

The results of the satisfaction questionnaires were reported as the number (and percentage) of respondents who agreed, were neutral, or disagreed with the statements presented in the questionnaires. Comparisons were made between the satisfaction with diabetes services provided prior to, and following the program implementation, using a χ^2 test.

Results

Risk assessment

Three hundred and twenty people underwent risk assessment for diabetes during community sessions along the Mallee Track, over the study period. The mean age of those assessed was 50.3 years (SD 14.7, range 16-86 years). POC measurements collected at community risk assessment are described (Table 1). Male participants had higher random blood glucose and higher systolic and diastolic blood pressures, when compared with female participants (Mann-Whitney *U*-test, p<0.05).

Risk factors for diabetes among those assessed in the Mallee Track community were common, with over two-thirds (n = 210) having an equivocal capillary blood glucose (5.1-11.0 mmol/L) (Figure 2). 38% (n = 116) of those abnormal tested had lipids (total cholesterol \geq 5.5 mmol/L), while 44% (*n* = 137) had hypertension (systolic blood pressure \geq 140 mmHg or diastolic blood pressure \geq 90 mmHg). Smoking rates were low (13%, n = 37). These prevalence rates for people in the Mallee Track region are lower than the national average² for lipids (38% vs 51% respectively) and smoking (13% vs 16%) but higher for hypertension (44% vs 29%). The latter finding is attributed to a very high rate of hypertension in males in the region (54% vs 31% nationally). A positive trend was identified between hypertension and increasing age $(\chi^2 = 24.5, p < 0.001)$, and between abnormal lipids and increasing age ($\chi^2 = 12.8$, p = 0.03). The prevalence of diabetes (random blood glucose \geq 11.1 mmo/L) in those assessed was not associated with age ($\chi^2 = 11.2$, p = 0.35), however the number of persons assessed in the lower age groups were small. Three new cases of diabetes were identified as a result of the risk assessments conducted.

Management of established diabetes

Forty-nine persons with established diabetes commenced POC pathology testing at their local general practice across the first 12 months of the program, with another five people with diabetes joining this group over the following 6 months. A local diabetes register was established and all POCT results were entered into this register following each GP visit. The MTH&CS and the Flinders' Community Point-of-Care Services unit jointly maintain the register, which is electronically updated and available to local general practitioners.



[©] MDS Shephard, BC Mazzachi, AK Shephard, KJ McLaughlin, B Denner, G Barnes, 2005. A licence to publish this material has been given to ARHEN http://rrh.deakin.edu.au/ 6





The International Electronic Journal of Rural and Remote Health Research, Education Practice and Policy

Table 1: Baseline characteristics of POC measurements conducted during the community risk assessment program

POC Test	A	A11	Mal	es	Fem	p Value*	
	Median	IQR	Median	IQR	Median	IQR	
Random blood glucose	5.40	1.45	5.50	1.40	5.30	1.40	0.028
Total cholesterol	5.28	1.02	5.31	1.14	5.20	0.92	0.060
Systolic BP	133	27	140	23	130	20	< 0.0001
Diastolic BP	80	16	83	16	78	14	0.0002

POC, Point of care; IQR, interquartile range; BP, blood pressure.

*Comparisons were made between males and females, using a Mann-Whitney U test.

Random blood glucose mmol/L (n = 319; 160 males), total cholesterol mmol/L (n = 305; 156 males), systolic blood pressure mmHg (n = 310, 156 males) and diastolic blood pressure mmHg (n = 309, 156 males).

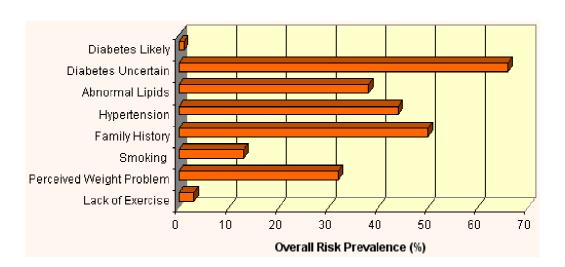


Figure 2: Prevalence of risk factors* for diabetes in the Mallee Track region. *Categorisation of key risk factors: diabetes unlikely, capillary blood glucose ≤ 5.0 mmol/L; diabetes uncertain, capillary blood glucose 5.1-11.0 mmol/L; diabetes likely, capillary blood glucose ≥ 11.0 mmol/L; abnormal lipids, total cholesterol ≥ 5.5 mmol/L; hypertension, sBP ≥ 140 mmHg or dBP ≥ 90 mmHg.

These diabetes patients (n = 54) have now been monitored by POCT for a mean of 10 months (range 3-18 months). A total of 162 POCT HbA1c tests, 91 ACR tests, and 132 lipids tests have been performed since POCT commenced. The percentage of diabetes patients achieving optimal glycaemic control (HbA1c <7%) increased from 33% (start of the program) to 63% (POCT measurement at their most recent visit to the GP). The percentage achieving controlled

glycaemia (HbA1c < 8%) increased from 59% to 91%, while the number exhibiting poor control fell from 13% to 6% (Figure 3). Since the commencement of POCT, the mean HbA1c, cholesterol, and systolic blood pressure of the diabetes group has fallen significantly (paired *t*-test) by 0.5%, 0.36 mmol/L and 9 mmHg as measured by POCT at their most recent visit to the GP (Table 2). Diastolic blood pressure had fallen by 5 mmHg.

[©] MDS Shephard, BC Mazzachi, AK Shephard, KJ McLaughlin, B Denner, G Barnes, 2005. A licence to publish this material has been given to ARHEN http://rrh.deakin.edu.au/ 7



The International Electronic Journal of Rural and Remote Health Research, Education Practice and Policy

Table 2: Mean (SD) of POCT measurements in the Diabetes Management group at the commencement of theprogram (0 months) and at their most recent visit to the GP (most recent)

Test		Me	ean (SD)		p Value*
	Units	0 Months	Most Recent	n	Paired <i>t</i> -test
HbA1c	%	7.6 (1.6)	7.1 (1.4)	54	0.03
Cholesterol	mmol/L	4.64 (1.0)	4.28 (0.9)	52	0.01
Systolic blood pressure	mmHg	143 (21)	134 (14)	52	0.004
Diastolic blood pressure	mmHg	81(21)	76 (10)	52	0.09

HbA1c, haemoglobin A1c

p<0.05 represents significant change

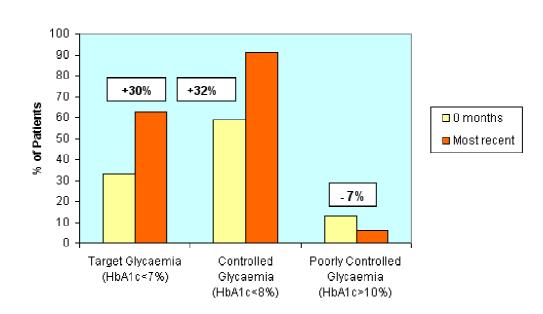


Figure 3: Improvement in glycaemic control among diabetes patients, showing an increase in percentage of diabetes patients attaining glycaemic targets and a decrease in the percentage of patients exhibiting poor control, as measured by POCT at the commencement of the program (0 months) and at their most recent visit to the GP.

Quality management of POC instruments

Twenty-two Bayer HbA1c QC tests, 17 Bayer Urine ACR QC tests and 44 Cholestech lipid QC tests were conducted during the project period (Table 3). The precision of internal quality control testing for HbA1c, urine ACR, urine albumin

and urine creatinine met the desirable analytical performance specifications recommended by the Australian Government's 'Interim Standards for Point of Care Testing in General Practice'²³. For total cholesterol, the precision achieved for quality control testing was very close to the recommended analytical goal.

[©] MDS Shephard, BC Mazzachi, AK Shephard, KJ McLaughlin, B Denner, G Barnes, 2005. A licence to publish this material has been given to ARHEN http://rrh.deakin.edu.au/



The International Electronic Journal of Rural and Remote Health Research, Education Practice and Policy

Concentration/	Precision (%)	Goal (%)
level		
5.5	2.7	4
11.0	4.0	
3.6	6.1	12
6.1	4.1	
33.0	8.0	10
211.0	5.2	
8.8	3.8	6
35.4	2.2	
4.6	6.6	5
6.8	6.0	
	level 5.5 11.0 3.6 6.1 33.0 211.0 8.8 35.4 4.6	level 2.7 11.0 4.0 3.6 6.1 6.1 4.1 33.0 8.0 211.0 5.2 8.8 3.8 35.4 2.2 4.6 6.6 6.8 6.0

Table 3: Precision achieved for internal quality control testing on POC instruments

ACR, Albumin: creatinine ratio; HbA1c, haemoglobin A1c.

Table 4: Results of questionnaire on POC testing for people with established diabetes

Item	Disagree		Neu	tral	Agree	
	n	%	n	%	n	%
Convenience						
Satisfied with POC result immediately available	0	-	1	3	35	97
Advantage not having to return to clinic for result	0	-	1	3	35	97
Personal issues						
Fingerprick less stressful than venepuncture	0	-	1	3	35	97
Getting immediate result less stressful	0	-	1	3	35	97
Confident in accuracy of POC result	0	-	1	3	34	97
POC acceptable alternative to laboratory testing	0	-	0	-	35	100
Motivated to look after diabetes because of POC	0	-	2	6	31	94
Happy to return for regular POC testing	0	-	1	3	32	97
Doctor-patient Issues						
Visit more worthwhile with POC results available	1	3	1	3	33	94
Being able to speak about result at visit positive	0	-	2	6	31	94
POC has helped relationship with doctor	0	-	1	3	31	97
Doctor able to manage diabetes better	0	-	1	3	32	97
Specific questions						
Resources and questionnaires easy to use	1	3	1	3	33	94
Should POC program continue	0	-	0	-	35	100
Should POC testing be available to all diabetics in Mallee	0	-	0	-	36	100
Is one-stop diabetes service an improvement	0	-	3	9	31	91

-Rural-and-Remote-Health-

The International Electronic Journal of Rural and Remote Health Research, Education Practice and Policy

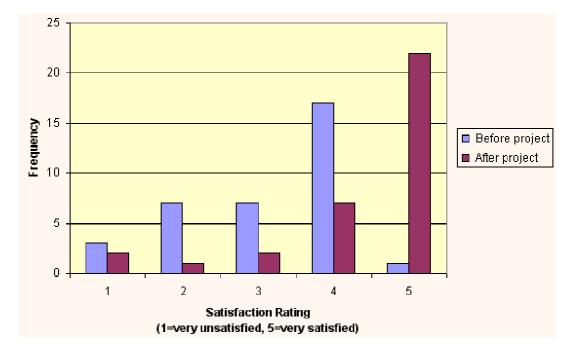


Figure 4: Comparison of the overall level of satisfaction with diabetes services before and after the Diabetes Management Along the Mallee Track project.

Satisfaction with New Management Services for Diabetes

Satisfaction questionnaires were received from 36 people with established diabetes, two-thirds (n = 28) of whom were aged 55 years or older. This number of respondents represented 73% (36/49) of all persons in the Mallee Track region known to have diabetes at the time the questionnaires were implemented. The majority of respondents (> 90%) reported a high level of satisfaction with the convenience of the program, personal issues, doctor-patient issues and the program overall (Table 4). There was unanimous agreement among respondents that they would like to see POC testing continue for their own diabetes management, and that they wished POC testing to be available to all people with diabetes across the Mallee Track region.

The proportion of respondents who were satisfied/very satisfied with the available diabetes services was significantly greater following the introduction of the project (before:

n = 18 [64%], after: n = 29 [91%], $\chi^2 = 6.10$, p = 0.01) (Figure 4).

Three local GPs completed a satisfaction questionnaire. All agreed that the availability of POCT during consultations was convenient and the opportunity to discuss POC results immediately was advantageous. They had confidence in the accuracy and reliability of the POC result and believed it was an acceptable alternative to laboratory testing. They also agreed that immediate availability of the POC result contributed positively to overall patient care and patient compliance, as well as improving their rapport and relationship with the client. All three strongly agreed that the POCT component of the program made a positive contribution to the management of diabetes within their service.

Three community health nurses responsible for conducting POCT completed a satisfaction questionnaire. All agreed that

The International Electronic Journal of Rural and Remote Health Research, Education Practice and Policy

the education, training and resources provided by the Flinders' Community Point-of-Care Services unit were useful and appropriate. They had confidence in the accuracy and reliability of the POC results and understood the need to perform quality control testing. Among the three respondents, there was general agreement that patients in the community were happy with POCT services, the program had provided a focus for raising community awareness about diabetes and enhanced the sense of community ownership of the project.

Discussion

The emergence of POC pathology testing throughout the world has paralleled significant advances in medical technology, changes in healthcare delivery, with a more patient-orientated approach to care and an increasing demand for improved turnaround of pathology results²⁴. The Australian Federal Government recently commissioned a major review of the role and value of POCT in the general practice environment²⁵. This review concluded that only very limited information is currently available on the efficacy of POCT in general practice in Australia²⁶ but that rural and remote practices could potentially be the greatest beneficiaries of POCT.

In the rural-based Diabetes Management Along the Mallee Track Project, POCT was introduced for both risk assessment and the management of diabetes. The use of the DCA 2000 and Cholestech LDX POC technology for this purpose has proven safe, robust and analytically reliable in rural community hands. As part of the risk assessment sessions, POCT contributed to a greater community understanding of diabetes and its associated risk factors and provided an effective and rapid means for on-going surveillance of community risk. The coordinated, multidisciplinary 'one-stop' diabetes approach to management, combining access to GP and specialist support services with on-site POCT and immediate result availability, has been well supported by the region's diabetes patients. There are now more than two-and-a-half times more patients accessing this new service and receiving closer monitoring of their diabetes control compared to the number utilising the previous diabetes service. The number of patients achieving glycaemic targets has increased greatly, while improvements in diabetes, lipid and blood pressure control have also occurred. Patients with diabetes have expressed a significantly higher level of satisfaction with the new diabetes service, although there is potential for retrospective bias. They were unanimous that they wanted POCT to continue for their personal diabetes management and that POCT should be available for all people with diabetes in the region. Local doctors and health professionals conducting POCT were confident with this mode of health service delivery.

Two key challenges for the program are: (i) the on-going maintenance of the local diabetes register and the commitment to continue performing key POC pathology tests at the frequency recommended for best practice management; and (ii) attention to the care and follow up of people identified at greatest risk for diabetes via the community risk assessment sessions.

The Diabetes Management Along the Mallee Track project was initially selected as one of 19 innovative rural projects funded through the Australian Government's RCDI program. At the conclusion of this RCDI program, the Government selected the Diabetes Management Along the Mallee Track project as one of three demonstration projects for showcasing to all rural and remote health services in Australia through the production of an education resource called Building Healthy Communities²⁷. This resource features a DVD and video on how the Diabetes Management Along the Mallee Track project is conducted on a day-to-day basis and aims to provide a framework to assist rural communities throughout Australia to conduct more effective community projects.

While acknowledging the population sample size in this project was relatively small and a larger study would be needed to broaden the generalisability of our findings, the Mallee Track model, with its associated POCT services, has considerable potential to be tailored locally and applied to many similar rural and remote health services in Australia,



The International Electronic Journal of Rural and Remote Health Research, Education Practice and Policy

where community will and health professional commitment can work together for the common cause of reducing the prevalence and burden of diabetes.

Acknowledgements

The Diabetes Management along the Mallee Track project was supported by a Rural Chronic Disease Initiative program grant from the Australian Government's Department of Health and Ageing, Canberra (2003). Servier Laboratories (Australia) generously sponsor the Community Point-of-Care Services unit at Flinders University. Dean Whiting from Bayer Australia (Melbourne), Rupert Haines from Point of Care Diagnostics Australia Pty Ltd (Sydney) and Pfizer Australia kindly provided equipment, reagents and consumables for the project. Mr John Senior (CEO of the Mallee Track Health & Community Service) is thanked for his encouragement and support during the program.

References

1. Colagiuri S, Colagiuri R, Ward J. National Diabetes Strategy and Implementation Plan. Canberra: Diabetes Australia, 1998.

2. Dunstan D, Zimmet P, Wellborn T et al. *Diabesity and associated disorders in Australia 2000. The accelerating epidemic.* Melbourne: International Diabetes Institute, 2001.

3. Victorian Burden of Disease Study. Public Health and Development Division. Melbourne, Vic: Department of Human Services, July 1999.

4. Denner B. MAN model: Health Promotion. *Australian Journal of Primary Health Interchange* 2000; **6:** 231-240.

5. Australian Government Department of Health and Ageing. Design for a trial and an evaluation framework for the introduction of point of care testing into General Practice in Australia. (Online) 2003. Available: http://www.health.gov.au/pathology/pdf/design.pdf (Accessed 23 May 2005). Rural, Remote and Metropolitan Areas Classification. Department of Primary Industries and Energy and Department of Human Services and Health. Canberra, ACT: Australian Government Publishing Service, 1994.

7. NHMRC. NHMRC National Evidence based Guidelines for the Management of Type 2 Diabetes Mellitus. (Online) 2001. Available: http://www.nhmrc.gov.au/publications/synopses/cp86syn.htm (Accessed 11 July 2005).

8. Diabetes Australia and the Royal Australian College of General Practitioners. *Diabetes Management in General Practice 2004/5*. Diabetes Australia Publication NP 1055. Tuggerah, NSW: Diabetes Australia, August 2004.

 Australian Diabetes Society. Diabetic dyslipidaemia – Australian Diabetes Society position statement. *Medical Journal of Australia* 1995; 162: 91-93.

 National Heart Foundation of Australia and Cardiac Society of Australia and New Zealand. Lipid Management Guidelines – 2001. *Medical Journal of Australia* 2001; **175:** S57-S85. ^{Note page 78}.

11. Guidelines Subcommittee. 1999 World Health Organisation – International Society of Hypertension Guidelines for the management of hypertension. *Journal of Hypertension* 1999; **17:** 151-183.

12. Shephard MDS and Gill J. Results of an Innovative Education, Training and Quality Assurance Program for Point-of-Care HbA_{1c} Testing using the Bayer DCA 2000 in Australian Aboriginal Community Controlled Health Services. *Clinical Biochemist Reviews* 2003; **24:** 123-131.

13. Shephard MDS, Mundraby K. Assisting diabetes management through point-of-care HbA1c testing - "QAAMS" program for Aboriginal health workers. *Aboriginal and Islander Health Worker Journal* 2003; **27**(4): 12-18.



The International Electronic Journal of Rural and Remote Health Research, Education Practice and Policy

14. Shephard MDS. Point-of-care testing in the Indigenous Rural Environment – the Australasian Experience. In: C Price, J Hicks, A St John (Eds). *Point-of-Care Testing*. Washington DC: AACC Press, 2004; 293-301.

15. Brice G, Daley L, Bellis-Smith N. From 'Major Threat' to 'Major Opportunity'? Pilot Project to Assess the Use of On-site Haemoglobin A1c Testing for Managing Persons with Diabetes (using the Bayer DCA 2000 analyser) in Australian Aboriginal Community Controlled Health Services: June 1999 to August 2000. Deakin West, ACT: National Aboriginal Community Controlled Health Organisation, 2001.

16. Sacks DB, Bruns DE, Goldstein DE, Maclaren NK, McDonald JM, Parrott M: Guidelines and recommendations for laboratory analysis in the diagnosis and management of diabetes mellitus. *Clinical Chemistry* 2002; **48**: 436-472.

17. Shephard MDS, Allen GG, Barratt LJ et al. Albuminuria in a remote South Australian Aboriginal community: results of a community-based screening program for renal disease. *Rural and Remote Health* 3: 156. (Online) 2003. Available http://rrh.deakin.edu.au (Accessed 23 May 2005).

18. Shephard MDS, Allen G. Screening for renal disease in a remote Aboriginal community using the Bayer DCA 2000. *Australian Journal of Medical Science* 2001; **22:** 164-170.

19. Shephard MDS, Gill JP. An innovative Australian point-of-care model for urine albumin : creatinine ratio testing that supports diabetes management in indigenous medical services and has international application. *Annals of Clinical Biochemistry* 2005; **42**: 208-215

20. Shephard M, Tallis G. Assessment of the point-of-care Cholestech lipid analyser for lipid screening in Aboriginal communities. *Australian Journal of Medical Science* 2002; **23:** 4-10.

21. Jones R, Mazzachi B, Shephard M. Point-of-Care in Aboriginal Hands. *Aboriginal and Islander Health Worker Journal* 2002; **26:** 13-16.

22. Estermann A. The Likert scale. *Australian Epidemiologist* 2003; **10:** 46-48.

23. Shephard MDS. Analytical performance criteria for point-ofcare testing instruments. In: *Standards for Point of Care Testing in General Practice. Incorporating POCT Trial Guidelines.* Canberra, ACT: Australian Government Department of Health and Ageing, 2004; 101-140.

24. Price CP, St John A, Hicks J. Point-of-care testing: what, why, when and where? In: C Price, J Hicks, A St John (Eds). *Point-of-Care Testing*. Washington DC: AACC Press, 2004: 3-9.

25. Guilbert R, Schattner P, Sikaris K, Churilov L, Leibowitz R, Matthews M. *Review of the role and value of near patient testing in general practice*. Report to the Pathology Section, Diagnostic and Technology Branch, Commonwealth Department of Health and Aged Care. (Online) 2001. Available: http://www.health.gov.au/internet/wcms/publishing.nsf/content/health-pathology-poctt-index.htm (Accessed 23 May 2005).

26. Cohen J, Piterman L, McCall L, Segal L. Near-patient testing for serum cholesterol: attitudes of general practitioners and patients, appropriateness, and costs. *Medical Journal of Australia* 1998; **168**: 605-610.

27. Australian Government Department of Health and Ageing. Building Healthy Communities. A Guide for Community Projects. Canberra, ACT: Australian Government Department of Health and Ageing, 2004.





The International Electronic Journal of Rural and Remote Health Research, Education Practice and Policy

APPENDIX I

Questionnaire administered to 36 patients with diabetes to assess their level of satisfaction with their diabetes service after the introduction of the program.

DIABETES MANAGEMENT ACROSS THE MALLEE TRACK Federally funded by the Department of Health and Ageing Research and Evaluation conducted by the Community Point-of-Care Services unit, Flinders University Rural Clinical School

Questionnaire on Point-of-Care Testing For People with Diabetes

The 'Diabetes Management Along the Mallee Track' Special Projects Team in association with the Community Point-of-Care Services unit is very interested to learn about your level of satisfaction with the point-of-care testing service and the point-of-care equipment (Cholestech and DCA 2000) used in this program for your diabetes management.

As a person using our services, your experiences are very important to us and your feedback is greatly valued. The information gathered from this survey will assist in planning for future point-of-care testing services across the Mallee Track region. Your responses will be regarded as strictly confidential.

Thank you for your time in filling out this questionnaire.

Section 1. General Questions

Could you circle your response to the following statements in terms of **how strongly you agree or disagree with the statement**: 1 = strongly disagree, 2 = disagree, 3 = neutral, 4 = agree, 5 = strongly agree:

Regarding Convenience

0	0							
1. I am satisfied with having the point-of-care result immediately available to me.								
	Strongly Disagree	1	2	3	4	5	Strongly Agree	
2. An advantage of point-of-care testing for me is that I do not have to come back to the clinic at a later date to get my laboratory result.								
	Strongly Disagree	1	2	3	4	5	Strongly Agree	
Personal Issues								
3. Having my blood test done by finger prick is less stressful than having blood taken from my arm.								
	Strongly Disagree	1	2	3	4	5	Strongly Agree	
4. Getting my point-of-care result while I wait is less stressful than having to come back later on another day to find out my result.								
	Strongly Disagree	1	2	3	4	5	Strongly Agree	
5. I have confidence in the accuracy of my point-of-care test result (as compared with the laboratory result).								
	Strongly Disagree	1	2	3	4	5	Strongly Agree	
6. Point-of-care testing is acceptable to me as an alternative to conventional laboratory testing.								
	Strongly Disagree	1	2	3	4	5	Strongly Agree	
7. I am more motivated about looking after my diabetes because of regular point-of-care testing.								
	Strongly Disagree	1	2	3	4	5	Strongly Agree	

-Rural-and-Re	mote He	alth		
			Health Resea	rch, Education Practice and Policy
8. I am happy to come back r	egularly for further	point-of-care tes	ting as part of 1	he management of my diabetes.
Strongly Disagree	1 2	3 4	5 5	Strongly Agree
Doctor-Patient Issues				
9. My visit to the doctor is m	ore worthwhile bec	ause I have my p	oint-of-care res	sults with me when I see the doctor.
Strongly Disagree	1 2	3 4	5 5	Strongly Agree
10. Being able to speak to th or diet/exercise).	e doctor about my i	result in the same	e visit makes m	e more likely to manage my diabetes well (by medication/tablets
Strongly Disagree	1 2	3 4	5 5	Strongly Agree
11. Point-of-care testing has	helped my relations	hip with my doct	or.	
Strongly Disagree	1 2	3 4	5 5	Strongly Agree
12. My doctor is better able	to help me manage 1	my diabetes with	the point-of-ca	re results and the help of the Diabetes Risk Assessment Team?
Strongly Disagree	1 2	3 4	5 5	Strongly Agree
Section 2. Specific Question	15			
Please make comments on w		e testing has helpe	ed you look afte	er your diabetes.
Please <i>tick</i> your response to	-	e ,		
	~ _			
-	0, 0		be used for the	management of your diabetes?
Yes No	Don't		1 .1 1.1	
	-	_	ple with diabet	tes across the Mallee Track region?
Yes No	Don't		1 .	
-	-	0.	testing and vis	its to the GP, Diabetes Educator and Podiatrist, now better than
the diabetes service that were		-		
Yes No	Don't			
				with the diabetes services provided for you?
Very unsatisfied	Unsatisfied	Unsure	Satisfied	
				ith the diabetes services provided for you?
Very unsatisfied	Unsatisfied	Unsure	Satisfied	Very satisfied
Section 3. Demographics				
Please complete the followin	g information by tic	king the relevant	box.	
Gender: Male	Female	0		
Age Group: 15-24	25-34 35-44	45-54 55-6	64 65+	
My Home Town in Mallee	Track region is:			
Ouyen Murray	ville Undert	pool Pate	chewollock	Other (please specify)
Please give your completed c	juestionnaire to eith	er Pauline Harris	on, Diabetes S	upport Group, or Glennis Barnes, MTH&CS.
	-			please contact Glennis or Bernard Denner on 50921111.
mani ,		0		
This questionnaire has b and the Diabetes Manage				Services unit, Flinders University Rural Clinical School
and the Diabetes mailage	sinche nei 055 the		-recuiringe	

© Mark Shephard, Community Point-of-Care Services unit, Flinders University Rural Clinical School, 2004