

# PROJECT REPORT

# A new model for a palliative approach to care in Australia

# **AUTHORS**



Emily Saurman<sup>1</sup> PhD, Research Fellow – Rural Health \*, emily.saurman@sydney.edu.au



Sarah Wenham<sup>2</sup> FAChPM, Specialist Palliative Care Physician



 ${\sf Melissa\ Cumming^3\ MPallC,\ Director\ Cancer\ Services,\ Innovation\ (Rural)\ \&\ Palliative\ Care}$ 

### CORRESPONDENCE

\*Dr Emily Saurman emily.saurman@sydney.edu.au

#### **AFFILIATIONS**

- <sup>1</sup> Broken Hill University Department of Rural Health, University of Sydney, PO BOX 457, Broken Hill, NSW 2880, Australia
- <sup>2, 3</sup> Far West Local Health District, Broken Hill, NSW 2880, Australia

#### **PUBLISHED**

23 October 2021 Volume 21 Issue 4

#### **HISTORY**

RECEIVED: 16 March 2020

REVISED: 24 May 2021

ACCEPTED: 1 June 2021

#### CITATION

Saurman E, Wenham S, Cumming M. A new model for a palliative approach to care in Australia. Rural and Remote Health 2021; 21: 5947. https://doi.org/10.22605/RRH5947

This work is licensed under a Creative Commons Attribution 4.0 International Licence

# ABSTRACT:

Introduction: There is an inconsistent provision of palliative and end-of-life (palliative) care across Australia, particularly in regional, rural and remote areas. Systematic solutions can help to address identified gaps and improve access to and quality of care and support for patients, their families and carers at the end of life. The Far West New South Wales (NSW) Palliative and End of Life Model of Care is a systematic solution for a rural and remote palliative approach to care. The model enables a consistent and contextually adaptable, patient-focused palliative approach to care so that everyone receives the care they need from appropriately skilled

and informed clinicians, in a timely manner, and as close to home as possible.

**Methods**: A narrative report used literature and internal documents as well as the perspective and experience of key informants involved in establishing the Far West NSW Palliative and End of Life Model of Care. This narrative report aims to describe the design, development and function of the model, and to identify the essential elements to implement or maintain the model elsewhere.

Results: The model was developed by the Specialist Palliative Care

Service in the remotely situated Far West Local Health District of NSW. The Far West NSW Palliative and End of Life Model of Care was designed to guide a palliative approach to care in the last year of life, through death and into bereavement, regardless of age, diagnosis, culture, location or provider. The model functionally provides the scaffolding for locally and contextually relevant components of a quality palliative approach to care in

consideration of a person's wishes. There are three essential elements to the development, maintenance and further implementation of the model and a palliative approach elsewhere. **Conclusion**: Until recently, the model relied on paper-based documents and resources; it is now available online. It has the potential to enable a consistent, yet contextually adaptable, patient-focused palliative approach to care.

# Keywords:

Australia, model of care, narrative review, palliative approach, qualitative.

# FULL ARTICLE:

#### Introduction

There is an inconsistent provision of palliative and end-of-life (henceforth, palliative) care across Australia, particularly in regional, rural and remote areas<sup>1,2</sup>. Effective palliative care improves quality of life and the experience of dying through early identification, assessment and treatment of physical, psychological, social, cultural and spiritual symptoms and needs, respecting a patient's care preferences, and supporting their carers and family in bereavement<sup>3,4</sup>. Systematic solutions can help to address identified gaps and improve access to and quality of care and support for patients, their families and carers at the end of life<sup>1,2</sup>.

Australia's National Palliative Care Strategy advocates for the provision of appropriate and quality palliative care in a suitable setting from providers with capacity and capability<sup>3</sup>. It is the vision in New South Wales (NSW) that everyone should 'have equitable access to quality care based on assessed need as they approach and reach the end of life' thereby making palliative care everyone's business<sup>5</sup>. There is a reliance on generalist clinicians to provide palliative care (generalists are not specialist palliative care clinicians but may be specialists in their own discipline), yet generalists report feeling ill-equipped to provide palliative care to their patients, particularly in rural and remote regions where provision of quality health care has well-recognised challenges of infrequent case exposure, limited workforce, poorer access and vast geography<sup>6-13</sup>.

A palliative approach to care is the collaborative provision of care by generalist, aged care and specialist providers, who identify and holistically address the physical, emotional, spiritual, cultural and social needs of a person and their family. Such care aims to support a person with a life-limiting illness to live as well as possible until they die by maintaining quality of life, and to support their families <sup>14</sup>. It also improves patient care and outcomes in the last year of life, including fewer hospital admissions and more people dying at home rather than in hospital <sup>3,15,16</sup>. A palliative approach is a logical response, particularly where there are known gaps, such as a lack of clearly defined roles and coordination of care across provider groups, and in rural and remote communities where access to care is limited due to distance as well as workforce and resource shortages <sup>6,7,13,17,18</sup>.

The Far West NSW Palliative and End of Life Model of Care is

proposed to be a systematic solution for a rural and remote palliative approach to care. The model was developed to enable a consistent and contextually adaptable, patient-focused palliative approach to care so that everyone gets the care they need from appropriately skilled and informed clinicians, in a timely manner, and as close to home as possible 19,20. While this is not the first model to support a palliative approach, it provides a uniquely rural response to providing palliative care in Australia 15,16,21,22. This narrative report aims to:

- describe the development, design and function of the model
- identify the essential elements to implement or maintain the model elsewhere.

#### Methods

This narrative report was produced and written from the perspective and experience of key informants, select persons involved in establishing the Far West NSW Palliative and End of Life Model of Care. Informants (authors SW and MC) were purposively selected because they were leaders in the development and establishment of the model within rural and remote communities of far west NSW23. Co-author ES, as an external researcher, reviewed literature as well as internal documents positioning the model and held informal discussions with key informants collecting information on the design, development and function of the model. Quotations in this article come from those discussions. Key informant reflections were also reviewed through a cyclical process of generic qualitative inquiry and analysis to generate and confirm the essential elements of the model. A limitation of this review may be the reliance on a small informant group; however, it is a small team and additional informants may not have enhanced the understanding of the model to such detail.

#### Ethics approval

Ethics approval was granted through the Greater Western Human Research Ethics Committee (HREC/16/GWAHS/136).

### Results

# Setting

The model was developed in the Far West Local Health District (FWLHD), which serves about 30 000 people, more than 12% of whom identify as Aboriginal. The FWLHD is classified as remote, covering the western third of NSW (approximately 200 000 km $^2$ ),

and bordering three states (Queensland, South Australia and Victoria)<sup>24</sup>. The provision of palliative care in Australia is variable and, in contrast to many remote regions, a specialist palliative care service (SPCS) has been operating throughout the FWLHD since 1989, providing access to 24-hour palliative care, education and collaboration with generalist providers (including those working in hospital, primary health care, residential aged care facilities and community-based services)<sup>25</sup>.

# Far West NSW Palliative and End of Life Model of Care

The model was developed to be adaptable and relevant for all rural and metropolitan services, including those that have variable access to resources and providers, as it promotes a palliative approach to care that is applicable across services, sites, settings and providers.

The intention of the model is to:

- enhance the local provision of a palliative approach to care for patients, their families and carers
- improve clinical outcomes for people approaching the end of their lives through:
  - o earlier identification of need for a palliative approach
  - o advance care planning
  - o appropriate care in the last days of life
  - o patient-centred care
- enable communication, integration and collaboration between providers and care settings
- build and maintain a skilled and confident workforce
- extend capacity of the local SPCS.

### Model development, design and function

The model began to take shape in 2012 when resources, funding, interests and opportunities aligned. A specialist palliative physician from the UK who had experience with the implementation of the North West End of Life Care Model, a best-practice specialist palliative care model in the UK, joined the SPCS that year<sup>26</sup>. The UK model was useful for sharing the details of a specialist palliative service, but far west NSW needed a whole-of-system and inclusive response that would support a culturally relevant palliative approach to care. The UK model was adapted for the context of rural and remote Australia and integrated the five clinically meaningful palliative care phases used to define the Australian national case-mix classification (stable, unstable, deteriorating, terminal, bereavement) 27,28. This was a catalyst to formalise and build upon established key clinical specialist palliative care processes and adapt them for application in generalist services, thereby ensuring a consistent and quality palliative approach to care for anyone in need23.

The Far West NSW Palliative and End of Life Model of Care was designed to guide a palliative approach to care in the last year of life, through death and into bereavement (Fig1). The model functions as the scaffolding for locally, culturally and contextually relevant components of a quality palliative approach to care in consideration of a person's wishes. The model is purposely revisable, ensuring current quality standards are being applied

locally. It is also non-prescriptive so that relevant and respectful practice can be applied as appropriate, respecting Indigenous and all other cultures in Australia. This does not define or put boundaries upon relevant and respectful care but recognises the importance of establishing relationships to ensure appropriate care. This makes the model a systematic yet contextually responsive solution for improving palliative care along every person's journey, regardless of age, diagnosis, culture, location or provider.

The development of the model was led by the SPCS; they are not only aware of best practice, but can drive evidence-based care in the generalist space by sharing knowledge, tools and support. The model can be responsive to state-level palliative care policies or directives, such as the NSW Health End of Life and Palliative Care Framework 2019–2024, Framework for the Statewide Model for Palliative and End of Life Care Service Provision, and Palliative and End of Life Care – A Blueprint for Improvement<sup>5,19,29</sup>. The model can also include mandated or state-endorsed documents and forms, such as Advance Care Plans or NSW Health Advance Care Directives, the NSW Health Resuscitation Plans and the *Last Days of Life Toolkit* from the Clinical Excellence Commission<sup>30-33</sup>. According to one key informant:

It's actually about ... what is already around me that I don't have to develop. Don't write a new resus plan, every state will have a resus plan, use it. ... There's stuff out there for all of these things, you've just got to choose what works for your location.

It can also incorporate national or state palliative programs like the then available Decision Assist or NSW Health last-days-of-life home support services (Hammond Care)<sup>34,35</sup>. For example, the Framework for Palliative Care in Community-Based Aged Care Patients is a Decision Assist tool modified to align with the model, thus enhancing its application for residential care (Fig2).

Functionally, the model introduced evidence-based triggers to assist earlier identification of people who would benefit from a palliative approach 36-38. Earlier identification can change the course of care and quality of life. The inclusion of prognostic indicators, clinical prompts and key palliative care processes, such as care planning and comfort care, assist the provision of evidence-based multidisciplinary care and support the transition of care for patients and their families within the five palliative care phases.

The model is adaptable and inclusive, making it relevant and applicable for various health settings and conditions. Combining international, evidence-based best-practice with national, state and local clinical standards aids engagement and confidence for use, thereby extending the capacity of the SPCS to support complex cases. For instance, the application of standard medication guidelines has helped to ensure patients are prescribed appropriate palliative medications as needed. Building upon established relationships with local pharmacists and general practitioners helped to ensure timely and pre-emptive access to such medications.



# FAR WEST NSW PALLIATIVE AND END OF LIFE MODEL OF CARE





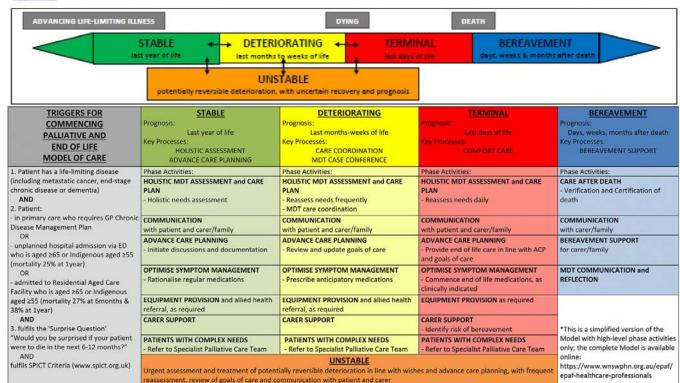


Figure 1: The Far West NSW Palliative and End of Life Model of Care.

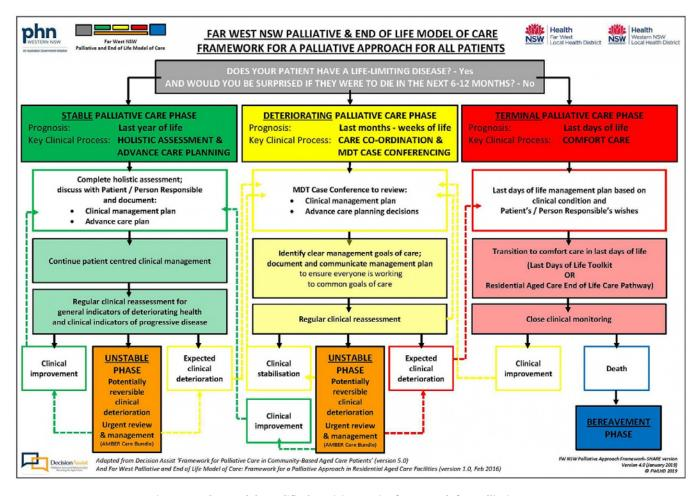


Figure 2: The model-modified Decision Assist framework for palliative care.

#### **Essential elements**

There were three essential elements to the development and maintenance of the model. These elements are necessary to implement and maintain a palliative approach to care using the model elsewhere. The first essential element is the local specialist palliative care service. They are a driving force who must have a vision and desire for integrated and patient-centred care, an awareness and radar for current policy and best practice, and a genuine relationship with community partners. The second essential element is having the visual representation of the model - something simple, direct and recognisable that summarises the vision, language, practice and expectation for a shared palliative approach to care within all five palliative phases. The third essential element is incorporating key clinical guidelines, forms and tools, along with regular education and training opportunities, to maintain awareness and the application of the model. When everyone is working with the same resources and using the same language, there is a consistency and comparability of care (Fig3).

There are three additional supporting elements to consider when implementing the model. First is having team structures with clear roles and responsibilities, as described by a key informant:

Yes, you need somebody to drive it and the vision, but you need that partnership as well, and you need somebody committed to the ongoing education and training.

The second supporting element is access to care and resources within the local context; this includes harnessing financial support through grants or local generosity to fund needed equipment or other resources, as well as new staff positions and training opportunities. Third is having strategic leadership and governing direction from a palliative and end-of-life steering committee that aids awareness and the consistent application of the model.

All of this activity is underscored by relationships – whether at state or local levels, with other clinicians or academics, or with the patients and their families. Without these working relationships, the model would not be what it is, nor would it be possible to implement or maintain a palliative approach to care.

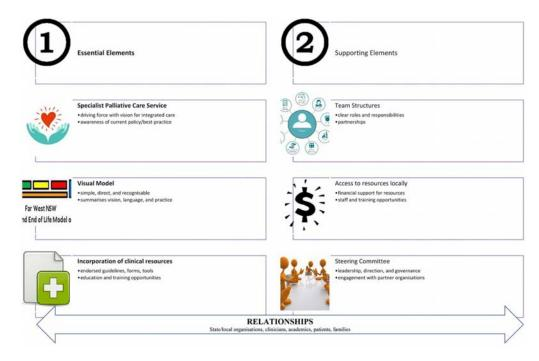


Figure 3: Essential and supporting elements for maintaining (or implementing) the model and a palliative approach to care.

# **Promotion** (the future)

The vision is to provide coordinated, consistent, quality, palliative approach to care for all residents in their place of choice with the application of the model. The model offers a basic design within which evidence-based practice and tools are applied, and this can change the experience of dying. The ability of the model to systematise a palliative approach and be contextually relevant ensures consistent quality care and enables transferability.

Model 2.0 is now available with the digital development of the Far West Electronic Palliative Approach Framework (ePAF) and a shared health record<sup>39</sup>. The model is unchanged, and the functionally supportive documents and resources are now available electronically. This will bridge clinical care settings and enable clinicians to provide a timely, consistent, safe and contextually

appropriate palliative approach to care. Model 2.0 is readily translatable to other care locations, including regional and metropolitan areas. Further research to examine the influence of the model on the provision of palliative care, as well as its digital variation, is needed.

#### Conclusion

The Far West NSW Palliative and End of Life Model of Care is a simple, systematic and translatable solution. It has the potential to enable a consistent yet contextually adaptable, patient-focused palliative approach to care, whether in remote towns or metropolitan cities. With the model, everyone can receive the palliative care they need from appropriately skilled clinicians, in a timely manner, and as close to home as possible.

# REFERENCES:

- **1** Parliament of Victoria. *Inquiry into end of life choices final report.* 2016. Available: web link (Accessed 2018).
- 2 NSW Auditor General. New South Wales Auditor-General's Report performance audit. Planning and evaluating palliative care services in NSW. 2017. Available: web link (Accessed 2018).
- **3** Department of Health. Supporting Australians to live well at the end of life, National Palliative Care Strategy 2010. Canberra: Commonwealth of Australia, 2010.
- **4** World Health Organization. *WHO definition of palliative care.* 2013. Available: web link (Accessed 2016).
- **5** NSW Agency for Clinical Innovation. *Palliative and end of life care a blueprint for improvement.* 2014. Available: web link (Accessed 2014).
- 6 Commonwealth of Australia. National Strategic Framework for

Rural and Remote Health. 2012 Available: web link (Accessed 2012).

- **7** Johnson CE, Girgis A, Paul CL, Currow DC. Palliative care referral practices and perceptions: the divide between metropolitan and non-metropolitan general practitioners. *Palliative & Supportive Care* 2011; **9(2)**: 181-189. DOI link, PMid:24468486
- **8** Bowden J, Dempsey K, Boyd K, Fallon M, Murray SA. Are newly qualified doctors prepared to provide supportive and end-of-life care? A survey of Foundation Year 1 doctors and consultants. *Journal of the Royal College of Physicians of Edinburgh* 2013; **43(1):** 24-28. DOI link, PMid:23516686
- **9** Maddocks I, Luxford Y. Palliative care is everyone's business is it yours, doctor? *Medical Journal of Australia* 2013; **198(9):** 481-482. DOI link, PMid:23682888
- **10** Palliative Care Australia. *Palliative Care Service Development Guidelines. 2018* Available: web link (Accessed 2018).

- Cumming M, Boreland F, Perkins D. Do rural primary health care nurses feel equipped for palliative care? *Australian Journal of Primary Health* 2012; **18:** 274-283. DOI link, PMid:22950894
- National Council for Palliative Care. Staff prepared to care? Capacity and competence in the end of life care workforce. 2016. Available: web link (Accessed 2016).
- Le B, Eastman P, Vij S, McCormack F, Duong C, Philip J. Palliative care in general practice: GP integration in caring for patients with advanced cancer. *Australian Family Physician* 2017; **46:** 51-55.
- Caresearch. What is a palliative approach? Introduction to Clinical Care Series Fact Sheet 6. 2016. Available: web link (Accessed 2016).
- Mitchell GK, Senior HE, Bibo MP, Makoni B, Young SN, Rosenberg JP, et al. Evaluation of a pilot of nurse practitioner led, GP supported rural palliative care provision. *BMC Palliative Care* 2016; **15(1):** 93. DOI link, PMid:27829425
- van de Mortel TF, Marr K, Burmeister E, Koppe H, Ahern C, Walsh R, et al. Reducing avoidable admissions in rural community palliative care: a pilot study of care coordination by General Practice registrars. *Australian Journal of Rural Health* 2017; **25(3):** 141-147. DOI link, PMid:27380901
- Dixon J, King D, Matosevic T, Clark M, Knapp M. *Equity in the provision of palliative care in the UK: review of evidence*. London: London School of Economics and Political Science, Personal Social Services Research Unit, 2015.
- Hughes PM, Ingleton MC, Noble B, Clark D. Providing cancer and palliative care in rural areas: a review of patient and carer needs. *Journal of Palliative Care* 2004; **20(1):** 44-49. DOI link, PMid:15132076
- NSW Agency for Clinical Innovation. *Framework for the Statewide Model for Palliative and End of Life Care Service Provision.* Sydney: ACI Palliative Care Network, 2013.
- Wenham S, Cumming M, Saurman E. Improving palliative and end-of-life care for rural and remote Australians. *Public Health Research and Practice* 2020; **30(1):** e3012001. DOI link, PMid:3215261319
- Eagar K, Owen A, Masso M, Quinsey K. The Griffith Area Palliative Care Service (GAPS): an evaluation of an Australian rural palliative care model. *Progress in Palliative Care* 2006; **14(3)**: 112-119. DOI link
- Masso M, Owen A. Linkage, coordination and integration: evidence from rural palliative care. *Australian Journal of Rural Health* 2009; **17(5):** 263-267. DOI link, PMid:19785679
- Wenham S, Cumming M. Far West Local Health District Palliative and End of Life Care Model Project. File no. 347/13.

- Broken Hill: NSW Far West Local Health District, 2013.
- NSW Health. *Far West Local Health District.* 2014. Available: web link (Accessed 2014).
- Saurman E, Lyle D, Wenham S, Cumming M. Palliative and end-of-life care is everyone's business a mapping study to guide a palliative approach in far west NSW, Australia. *Rural and Remote Health* 2019; **19(1):** 4625. DOI link, PMid:30744384
- National Health Service. *Cumbria and Lancashire End of Life Care Network. The North West End of Life Care Model.* 2011. Available: web link (Accessed 2014).
- Eagar K, Green J, Gordon R. An Australian casemix classification for palliative care: technical development and results. *Palliative Medicine* 2004; **18(3):** 217-226. DOI link, PMid:15198134
- Masso M, Allingham SF, Banfield M, Johnson CE, Pidgeon T, Yates P. Palliative care phase: inter-rater reliability and acceptability in a national study. *Palliative Medicine* 2015; **29(1):** 22-30. DOI link, PMid:25249239
- NSW Health. *End of Life and Palliative Care Framework 2019–2024*. Sydney: NSW Health, 2019.
- NSW Health. *Advance Planning for Quality Care at End of Life Action Plan 2013–2018.* 2013. Available: web link (Accessed 2013).
- NSW Health. *Making an Advance Care Directive form and information booklet.* 2017. Available: web link (Accessed 2018).
- NSW Ministry of Health. *Using resuscitation plans in end of life decisions*. PD2014\_030. Sydney: NSW Health, 2014.
- Clinical Excellence Commission. *Last Days of Life Toolkit.* 2017. Available: web link (Accessed 2017).
- Decision Assist (via Caresearch). *A framework of palliative care for community-based aged care*. 2015. Available: web link (Accessed 2015).
- Hammond Care. *Hammond Care*. 2015. Available: web link (Accessed 2016).
- Cardona-Morrell M, Hillman K. Development of a tool for defining and identifying the dying patient in hospital: Criteria for Screening and Triaging to Appropriate alternative care (CriSTAL). *BMJ Supportive & Palliative Care* 2015; **5(1):** 78-90. DOI link, PMid:25613983
- National Health Service, The University of Edinburgh. *Supportive and Palliative Care Indicators Tool (SPICTTM)*. 2015. Available: web link (Accessed 2015).
- Gold Standards Framework. *The GSF Prognostic Indicator Guidance*. 2011. Available: web link (Accessed 2014).
- Western NSW Primary Health Network. *Palliative and End of Life Model of Care*. 2020. Available: web link (Accessed 2020).

This PDF has been produced for your convenience. Always refer to the live site https://www.rrh.org.au/journal/article/5947 for the Version of Record.